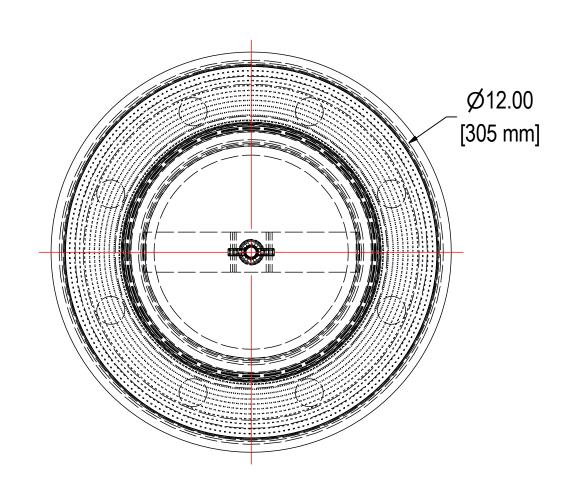
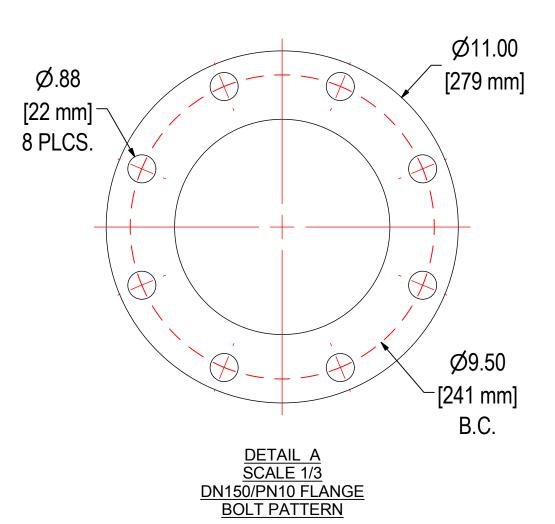
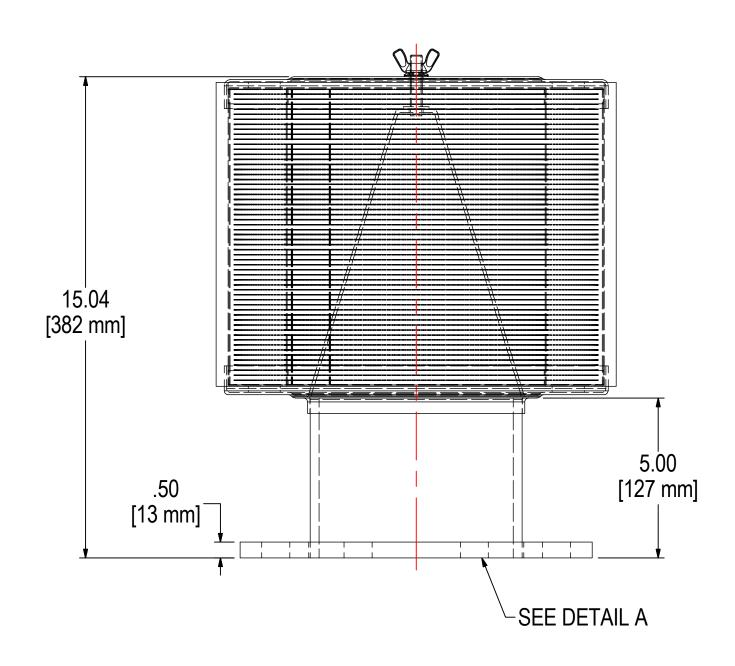
REV	DESCRIPTION	ECN#	CHG BY	DATE	APP'D
Α	CONVERTED TO 3D	-	EZR	04/05/16	CRW
			-		









ELEMENT SPECS						
PART NUMBER	274P					
MATERIAL	Paper					
FLOW RATE	1100 CFM	1869 m³/hr				
SURFACE AREA	45.4 ft ²	4.2 m ²				
I.D.	8.00"	203mm				
O.D.	11.75"	298mm				
HEIGHT	9.63"	244mm				

FINISH: GRAY POWDER

TOLERANCES

DIMENSIONS ARE FOR REFERENCE ONLY. ALL DIMENSIONS ARE SUBJECT TO CHANGE **UPON PRODUCTION.**

UNLESS OTHERWISE SPECIFIED:
-DIMENSIONS ARE IN INCHES
-REF: APPROXIMATE DIMENSIONS, NO TOLERANCES APPLY
-FINISH: BREAK EDGES TO .005-.020 RADIUS/CHAMFER

MODEL NUMBER: FT-274P-DN150	SHEET:
WODEL NOWBER. F1-2/4F-DN 190	1 OF 1

MATERIAL: CARBON STEEL

DESCRIPTION: FT-274P-DN150, GRAY

MODEL #: FT-274P-DN150

PROJECT: SD18076	PROJECT:	DRAWN BY: CRW	APPROVED BY: M.C.	RE\
	SD18076	DATE : 04/20/2012	DATE : 04/20/2012	Α

